

GOVERNMENT OF KARNATAKA

DEPARTMENT OF HEALTH & FAMILY WELFARE

COVID-19

MEDIA BULLETIN

DATE: 31.01.2023

The first case of Corona Virus infection, which has caused a pandemic resulting in catastrophic health implications and human miseries throughout the globe, was detected in state on 08.03.2020. It was a case of international traveler returning to Bengaluru Urban.

A robust surveillance system with elaborate contingency plan is in place for limiting the spread of the disease.

In the fight against COVID-19 pandemic an effective intervention in the form of COVID vaccination has been implemented in Karnataka since January 16th 2021 as per Government of India operational guidelines.

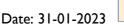
The state is addressing the ongoing challenge of COVID 19 through the 5 pillars of Management i.e., "Test- Track- Treat- Vaccinate and Adherence to COVID Appropriate Behaviour".

1	Today's Discharges	19
2	Total Discharges	4032452
3	Today's Tests Conducted	7384
4	Total Tests Conducted	70008778
5	New Cases Reported Today (30.01.2023, 00:00 to 23:59)	26
6	Total Active Cases	146
7	Today's Deaths Reported	0
8	Total Covid Deaths	40267
9	Total Positive Cases	4072907
10	Positivity Rate for the day (30.01.2023, 00:00 to 23:59)	0.35%
11	Weekly Total Positivity Rate [#]	0.36%
12	Case Fatality Rate (CFR) for the day (30.01.2023, 00:00 to 23:59)	0.00
13	Weekly Case Fatality Rate [#]	0.00

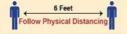
From 25-01-2023 to 31-01-2023

		CUMULATIVE						
SI. No	Intl Airport	No of Intl flights	No of passengers	Passenger tested	Result Recived	Positive Reports	Positive (Jan - 2023)	Positive since 2020
1	Bengaluru	30	5883	135	151	0	13	3611
2	Managaluru	5	676	15	10	0	0	678

	Particulars	Cumulative
Α	Total Passengers screened at Air ports	2309684
В	Total Passengers tested at Airports	71770











Source: CoWIN	l Portal district wise	report
	Day 745 (till 3:30 PM)	Cumulative (16.01.2021 to 31.01.2023)
Achievement of HCW 1st dose	3	766646
Achievement of HCW 2nd dose	21	767099
Achievement of HCW Precaution Dose	391	543141
Achievement of FLW 1st dose	1	946399
Achievement of FLW 2nd dose	15	949548
Achievement of FLW Precaution Dose	190	609378
Achievement of 12-14 years 1st dose	0	2325037
Achievement of 12-14 years 2nd dose	4	2150389
Achievement of 15-17 years 1st dose	8	2816345
Achievement of 15-17 years 2nd dose	94	2719677
Achievement of 18-44 years 1st dose	214	29395157
Achievement of 18-44 years 2nd dose	1589	29569745
Achievement of 44-59yrs 1st dose	27	11601040
Achievement of 44-59yrs 2nd dose	308	11775233
Achievement of above 60 years 1st dose	10	7321425
Achievement of above 60 years 2nd dose	155	7450147
Achievement of 18+ years Precaution Dose	24348	6628212
Achievement of 60+ years Precaution Dose	3402	3699225
Achievement of > 45 years 1st dose	37	18922465
Achievement of > 45 years 2nd dose	463	19225380
Total 1st dose administered	263	55172049
Total 2nd dose administered	2186	55381838
Total Precaution Doses administered	28331	11479956
Total Achievement	30780	122033843
Severe AEFIs	0	2
Serious AEFIs	0	23

LABORATORY DATA

Test done details -30-01-2023

Date	Rapid Antigen Detection Test	RT PCR & Other methods	Total Test	
Today	3634	3750	7384	
Cumulative Total (For 2023 till today)	94179	184051	278230	
Cumulative Total (For 2022)	3165442	9977684	13143126	
Cumulative Total (For year 2021)	6954678	35436679	42391357	
Cumulative Total (for year 2020)	3726803	10469262	14196065	
Cumulative Total (Tilldate)	13941102	56067676	70008778	

	Genome Sequencing COVID -19 Variants identified till date.												
SI.		March 20	21- Dec-2021	Jan-2022	?- Dec-2022		Jan-23	Grand Total					
No.	VoC/VoI	VOC % reported contribution		VOC reported	% contributio	VOC reported	% contribution	VOC reported	% contribution				
1	Alpha	156	3.50%	-	-	-		156	0.80%				
2	Beta	8	0.20%	-	-	-		8	0.04%				
3	Delta & its Sublineages	4027	90.70%	599	4.02%			4626	23.76%				
4	Others (ETA/kappa/ pango)	184	4.10%	961	6.45%	77	53.47%	1222	6.27%				
5	Omicron of Which	66	1.50%	13319	89.50%	67	46.52%	13452	69.11%				
5a	BA 1.1.529	62	93.90.%	1809	13.58%	2	2.98%	1873	13.92%				
5b	BA1	4	6.10%	132	0.99%			136	1.01%				
5c	BA2	-		9804	74.53%	5	7.46%	9909	73.66%				
5d	BA3	-	-	19	0.14%			19	0.14%				
5e	BA4	-	-	102	0.76%	0		102	0.75%				
5F	BA5	-	-	1132	8.49%			1132	8.41%				
	(i) XBB			221	1.65%	60	89.55%	221	1.61%				
	Total	4441		14879		144		19464					

^{*}Data received from SSU.









Programmatic Updates

Mental Health Counselling Data (held on 30.01.2023)

No of patients counselled	Cumulative No of patients counselled
19	2807722

1	Karnataka has operationalised State Control Room & District Control Room for real time monitoring, address COWIN portal issues, AEFI queries and media scanning.
02	"Corona Watch" Mobile AP-P- can be downloaded from https://covid19.karnataka.gov. inIn this app you can see
	the spots visited by Positive Patients up to 14 days Prior to testing Positive. Also, it shows the nearest First
	Respondent Hospitals and Helpline numbers.
03	During the COVID-19 lockdown period, for assisting public on fever, cold, cough & respiratory Problems
	a unique helpline Number 14410 called "Apthamitra" has been started by Government of Karnataka. 210 lines
	have been reserved for receiving calls of COVID-19.
04	To know the Result of the Covid test using SRF ID, please followthe link-
	https://www.covidwar.karnataka.gov.in/service1

Appeal to Public: Any individual who has been in personal contact with COVID-19 infected person must remain in Home Isolation irrespective of having any symptoms or not. Also, should self-notify if symptomatic to nearest Government Hospital or free call "Aptamitra" Helpline 14410. Follow COVID appropriate behavior such as maintain personal hygiene, wear mask covering both nose and mouth, use tissue paper/handkerchief while coughing or sneezing, frequently wash hands with soap and water or use hand sanitizer, maintain social distance and avoid attending mass social gatherings etc.,

Help us to Help you ←------Stay Home, Be Safe
Let us fight COVID-19 together

All the Guidelines and Advisories are available at State Health and Family Welfare Department Website:

https://karunadu.karnataka.gov.in/hfw/kannada/Pages/covid-19.aspx

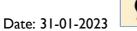
Govt. of Karnataka Official COVID-19 Information Website:

http://covid19.karnataka.gov.in

Date: 31-01-2023

COVID-19 Vaccination Program Information:

Cumulative till 31.01.2023, 3:30 PM (Source: District wise coverage in CoWIN Portal) Achievement of 12-14 Achievement of 18-44 Achieve																					
	District	Achievem	ent Health C	are Worker	Achievem	ent Front Li	ne Worker		ent of 12-14 ears		ars		ars	Achievement	of 45+ years	of 18+ years	of 60+ years		Total Ac	hievement	
ů.		1st Dose	2nd Dose	Precaution Dose	1st Dose	2nd Dose	Precaution Dose	1st Dose	2nd Dose	1st Dose	2nd Dose	1st Dose	2nd Dose	1st Dose	2nd Dose	Precaution Dose	Precaution Dose	1st Dose	2nd Dose	Precaution Dose	Total Dos Administer
l	BBMP	210428	207277	99559	382050	373668	146385	297395	254365	361845	356061	5758468	5672080	2678428	2645050	837510	402064	9688614	9508501	1485518	206826
8	Belagavi	44528	44845	38289	69155	69211	56476	188091	177662	232788	227724	2093207	2142122	1438680	1477853	406691	292034	4066449	4139417	793490	899935
1	Mysore	40382	40875	27102	36042	36592	21755	109409	108266	135339	134857	1389108	1409640	1035498	1056002	506182	216448	2745778	2786232	771487	630349
î	Bellary	22180	22598	20122	21523	21523	14617	126598	119997	157176	151498	1304844	1325286	749162	770517	396979	141899	2381483	2411419	573617	53665
	Tumkur	22971	23069	19928	20666	21970	14540	90168	81739	100681	97103	1077493	1079107	914900	928190	185628	113524	2226879	2231178	333620	47916
	Kalaburgi	23725	24007	14235	25976	26077	17272	120383	105082	151095	129129	1159490	1183509	658604	685805	150672	77373	2139273	2153609	259552	45524
6	Vijayapura	16706	16991	12643	27565	27574	23886	100525	98473	118089	106921	1036544	1015762	640358	645079	251188	124197	1939787	1910800	411914	42625
	Dakshina Kannada	50265	48862	30175	14149	14561	12255	71765	67971	96009	95114	946308	955063	707642	712625	111689	89182	1886138	1894196	243301	40236
	Dharwad	22160	22257	19804	18317	18851	20065	74375	64792	84028	79647	902931	908575	567538	582951	185213	93928	1669349	1677073	319010	36654
9	Hassan	17500	17788	14368	18297	18898	13916	51464	49004	60606	58282	734299	741647	610339	623326	236674	186146	1492505	1508945	451104	34525
1	Mandya	15343	15590	14151	14442	15038	13655	54427	51484	60344	59909	691621	715258	633305	653055	254324	187862	1469482	1510334	469992	34498
,	Bagalkot	18111	18318	13753	26215	26185	13885	81910	71988	93032	88739	841060	836952	538113	543975	128609	89582	1598441	1586157	245829	34304
1	Raichur	14963	15297	13443	11493	11952	12243	86775	82066	82595	81068	874087	882350	465393	475553	206540	78266	1535306	1548286	310492	33940
	Bangalore Urban	35048	34254	20958	28908	30723	29135	56462	50752	62377	61649	950154	931504	388653	378034	228702	66082	1521602	1486916	344877	33533
5	Chitradurga	13632	14283	14924	30005	29676	33454	60740	54835	75408	73273	701019	706874	541260	549495	164373	134336	1422064	1428436	347087	31975
6	Shimoga	23171	22797	14219	18197	18050	9698	58274	49861	72266	70069	735998	731403	555680	562856	161835	80378	1463586	1455036	266130	31847
7	Bidar	13603	13864	11699	22583	22947	16978	73134	67095	87232	85291	739616	764243	487459	510301	116388	79067	1423627	1463741	224132	31115
8	Davanagere	15958	15944	11728	15943	16328	8404	54102	53396	79830	79130	697393	705337	519623	532551	196082	102650	1382849	1402686	318864	31043
9	Kolar	14830	15157	13861	17451	18127	19213	55059	51969	76044	72652	721675	750025	452191	470940	202143	130491	1337250	1378870	365708	30818
0	Haveri	9738	9896	8810	9053	9505	8477	59515	59135	76739	73329	727792	730009	460339	471159	128194	77262	1343176	1353033	222743	29189
i	Koppal	10231	10363	11131	12269	12634	12547	67181	66478	84049	82476	626496	621295	355388	366624	213234	90145	1155614	1159870	327057	26425
2	Uttar Kannada	15452	15548	13478	11067	11394	9325	44645	44058	57304	56262	575213	578262	472859	482340	130251	95562	1176540	1187864	248616	26130
3	Chikkaballapur	9716	9921	9106	10770	11066	8873	44788	43144	59063	58221	546838	546739	417649	425494	199451	95070	1088824	1094585	312500	24959
4	Udupi	24295	24330	18968	7315	7576	6901	35901	35876	49362	48965	510651	506886	463473	463254	143421	148556	1090997	1086887	317846	24957
5	Yadgir	6255	6430	6433	17768	17815	12798	63198	52338	63322	58143	529622	547828	290156	306072	184122	59882	970321	988626	263235	22221
6	Bangalore Rural	11354	11621	10408	17600	18588	16300	39917	37790	41386	40119	513169	553328	297396	298223	160778	53273	920822	959669	240759	21212
7	Ramanagara	9262	9593	9103	12907	13422	13472	34080	31281	40087	38895	450495	463162	357904	365735	140294	120968	904735	922088	283837	21106
8	Chikamagalur	10132	10319	8567	7874	8249	4972	33889	33572	42414	42261	423079	435195	379087	383989	130417	76128	896475	913585	220084	20301
9	Gadag	10371	10526	9185	8980	9233	7034	41930	38755	59185	57720	487428	480954	313458	317797	89255	62188	921352	914985	167662	20039
)	Chamarajanagar	7992	8112	7185	7017	7222	6464	30428	28833	32327	31756	427974	419886	351596	357695	114548	92958	857334	853504	221155	19319
1	Kodagu	6344	6367	5806	4802	4893	4383	18509	18332	24323	23414	221085	229464	180334	182840	66825	41724	455397	465310	118738	10394
	Total	766646	767099	543141	946399	949548	609378	2325037	2150389	2816345	2719677	29395157	29569745	18922465	19225380	6628212	3699225	55172049	55381838	11479956	1220338












	Districtwise Abstract of COVID-19										
SI. No	District Name	Today's Positives	Total Positives	100.07		Total Active Cases	Today's Reported Covid Deaths	Total Covid Deaths	Death due to Non-Covid reasons		
1	Bagalakote	0	41209	0	40840	0	0	369	0		
2	Ballari	0	117395	0	115606	0	0	1787	2		
3	Belagavi	0	101831	0	100823	0	0	1006	2		
4	Bengaluru Rural	0	80384	0	79471	1	0	912	0		
5	Bengaluru urban	24	1877474	11	1860357	126	0	16990	1		
6	Bidar	0	30057	1	29633	0	0	420	4		
7	Chamarajanagara	0	44381	0	43842	0	0	528	11		
8	Chikkaballapura	0	56175	0	55712	0	0	462	1		
9	Chikkamagaluru	0	58084	0	57677	0	0	407	0		
10	Chitradurga	0	46601	0	46359	0	0	242	0		
11	Dakshina Kannada	0	137195	0	135333	0	0	1852	10		
12	Davanagere	0	58180	1	57551	1	0	628	0		
13	Dharwada	0	86394	0	84977	1	0	1409	7		
14	Gadag	0	30698	0	30359	0	0	339	0		
15	Hassana	1	145832	0	144520	1	0	1309	2		
16	Haveri	0	27228	0	26554	0	0	674	0		
17	Kalaburagi	0	77653	0	76762	0	0	891	0		
18	Kodagu	0	50870	0	50513	2	0	354	1		
19	Kolara	0	64222	3	63552	3	0	667	0		
20	Koppala	0	41591	0	41046	0	0	545	0		
21	Mandya	0	102454	0	101741	1	0	712	0		
22	Mysuru	1	233998	2	231423	2	0	2573	0		
23	Raichuru	0	46326	0	45957	0	0	369	0		
24	Ramanagara	0	31326	0	30977	0	0	349	0		
25	Shivamogga	0	84678	1	83525	7	0	1145	1		
26	Tumakuru	0	160878	0	159654	1	0	1223	0		
27	Udupi	0	96457	0	95907	0	0	550	0		
28	Uttara Kannada	0	72042	0	71223	0	0	819	0		
29	Vijayapura	0	41233	0	40711	0	0	522	0		
30	Yadagiri	0	30025	0	29814	0	0	211	0		
31	Others*	0	36	0	33	0	0	3	0		
	Total	26	4072907	19	4032452	146	0	40267	42		









Annexure – I

	Today's Discharges										
Sl.No	District Name	Total	Patient Number*								
1	Bagalakote	0	0								
2	Ballari	0	0								
3	Belagavi	0	0								
4	Bengaluru Rural	0	0								
5	Bengaluru Urban	11	4129081 4129143 4129172 4129173 4129174 4129177 4129178 4129179 4129184 4129188 4129189								
6	Bidar	1	4129209								
7	Chamarajanagara	0	0								
8	Chikkaballapura	0	0								
9	Chikkamagaluru	0	0								
10	Chitradurga	0	0								
11	DakshinaKannada	0	0								
12	Davanagere	1	4129182								
13	Dharwada	0	0								
14	Gadag	0	0								
15	Hassana	0	0								
16	Haveri	0	0								
17	Kalaburagi	0	0								
18	Kodagu	0	0								
19	Kolara	3	4129197 4129200 4129213								
20	Koppala	0	0								
21	Mandya	0	0								
22	Mysuru	2	4129183 4129187								
23	Raichuru	0	0								
24	Ramanagara	0	0								
25	Shivamogga	1	4129195								
26	Tumakuru	0	0								
27	Udupi	0	0								
28	Uttara Kannada	0	0								
29	Vijayapura	0	0								
30	Yadagiri	0	0								
.	Total	19									

^{*} Patient numbers are State P Code

Annexure – 2

No COVID-19 Death reported today.

